

Ministry Updates

















Joanna White

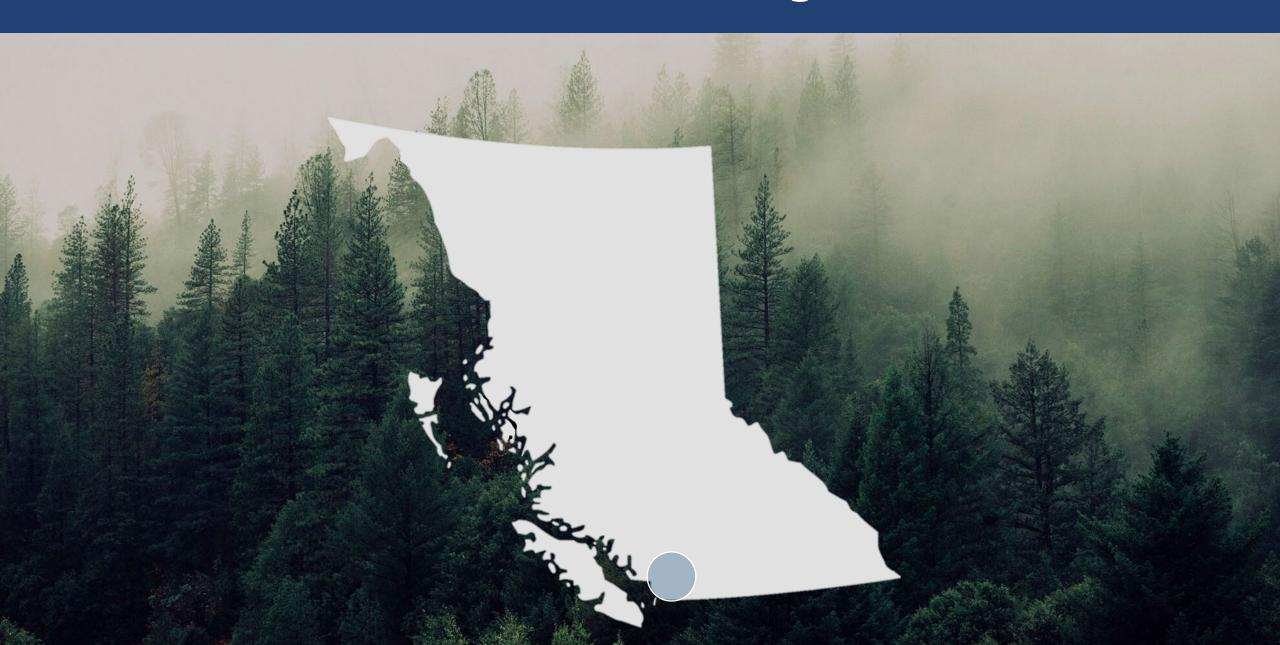
Assistant Deputy Minister
Labour Market Development Division
Ministry of Post-Secondary Education and Future Skills

Karen Blackman

Assistant Deputy Minister Employment and Labour Market Services Division **Ministry of Social Development and Poverty Reduction**

ASPECT BC Conference November 3, 2023

Territorial Acknowledgement



Overview



Employment and Population Trends



Strategies to Help People Succeed



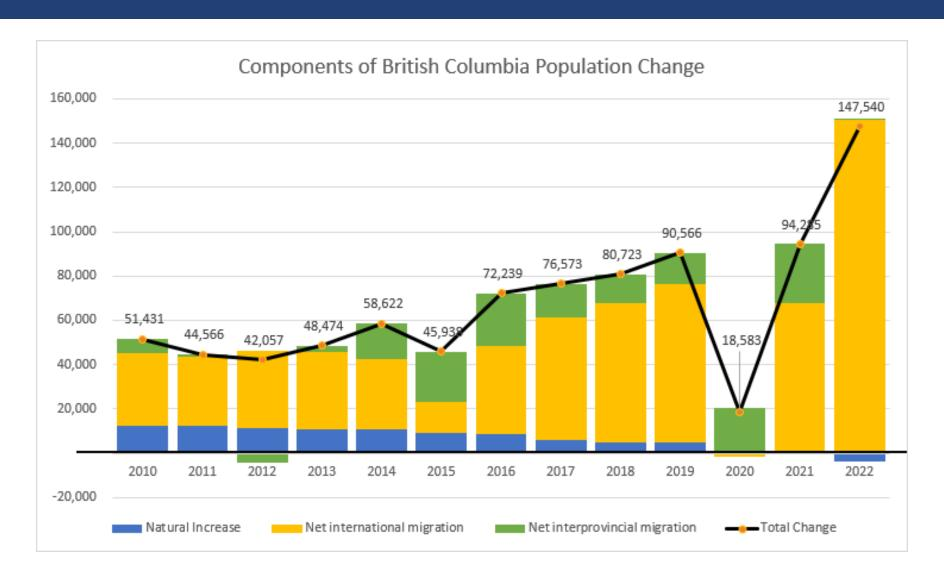
Questions



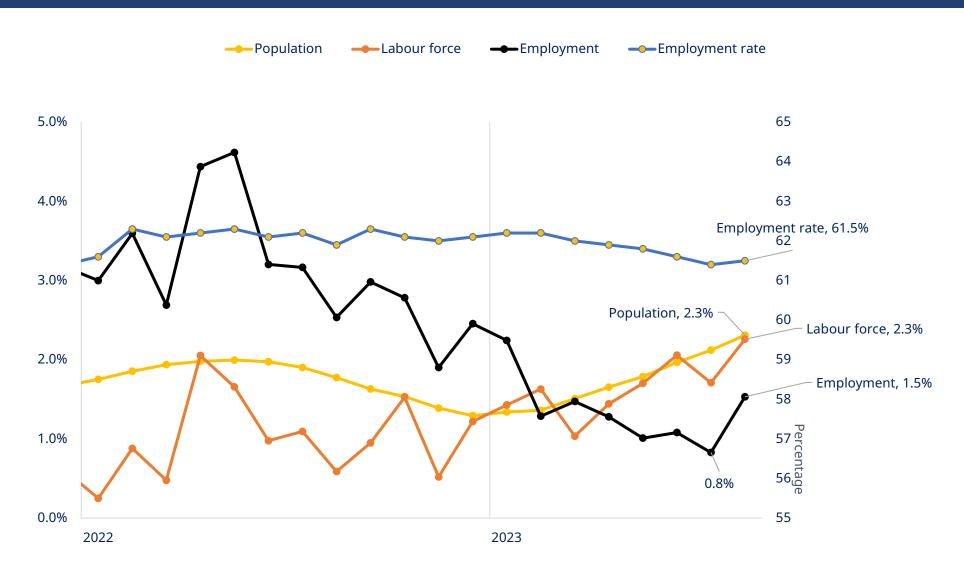
Employment and Population Trends



International Migration to B.C.

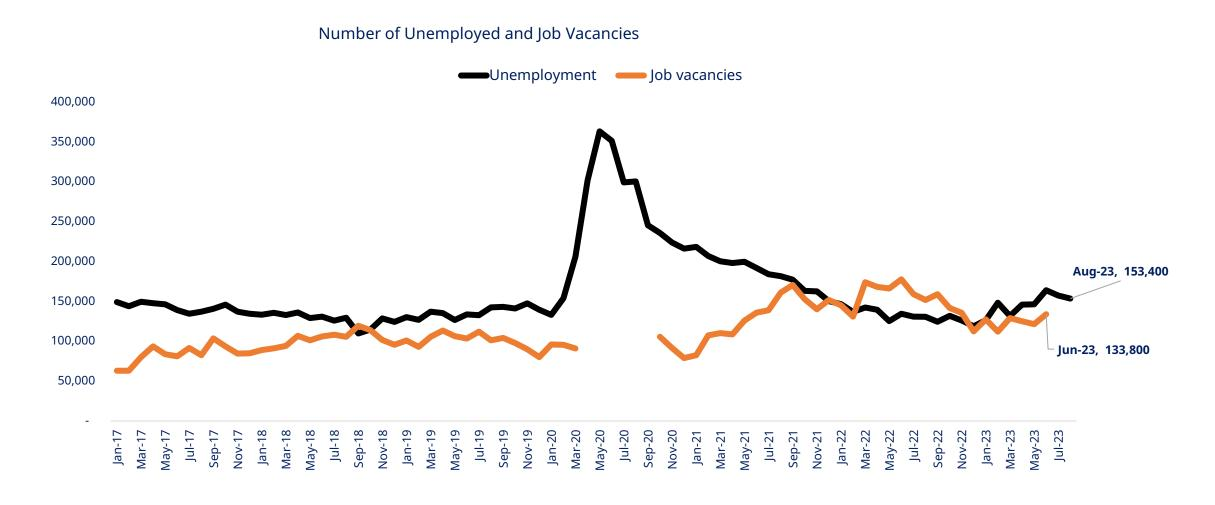


Employment and Population Growth Rates

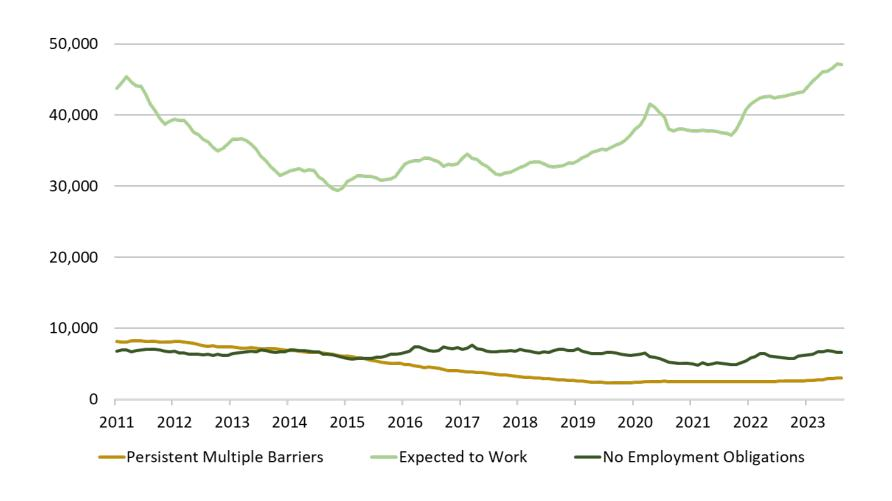


Data source: Statistics Canada. Table 14-10-0287-01

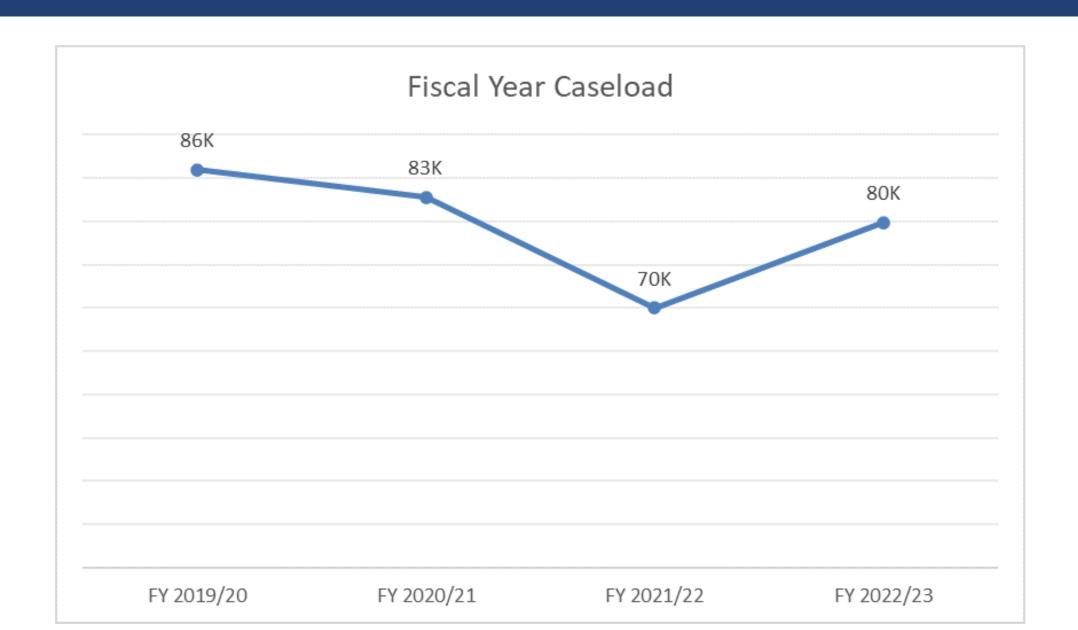
Number of Unemployed and Job Vacancies



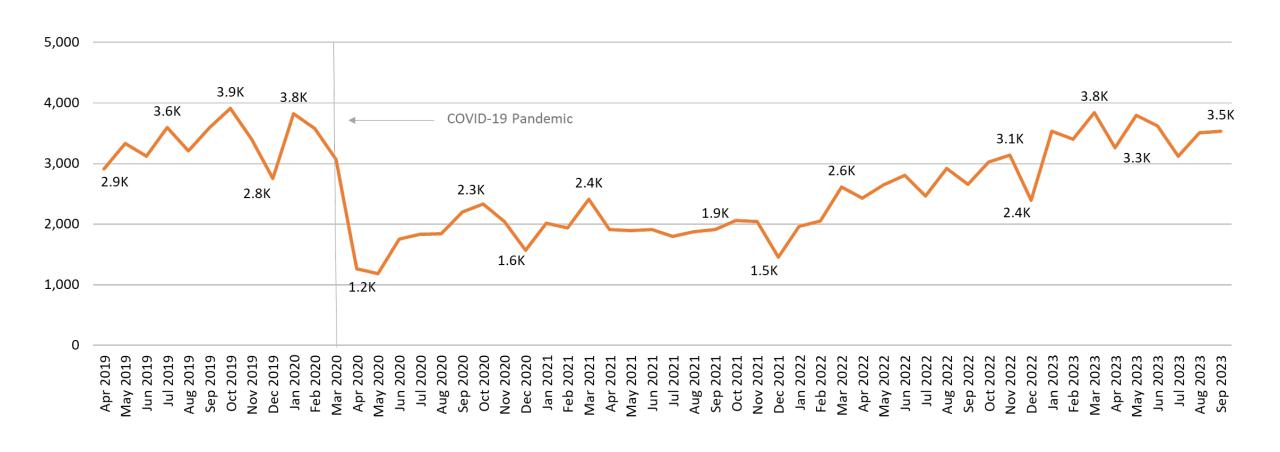
Income Assistance Caseload



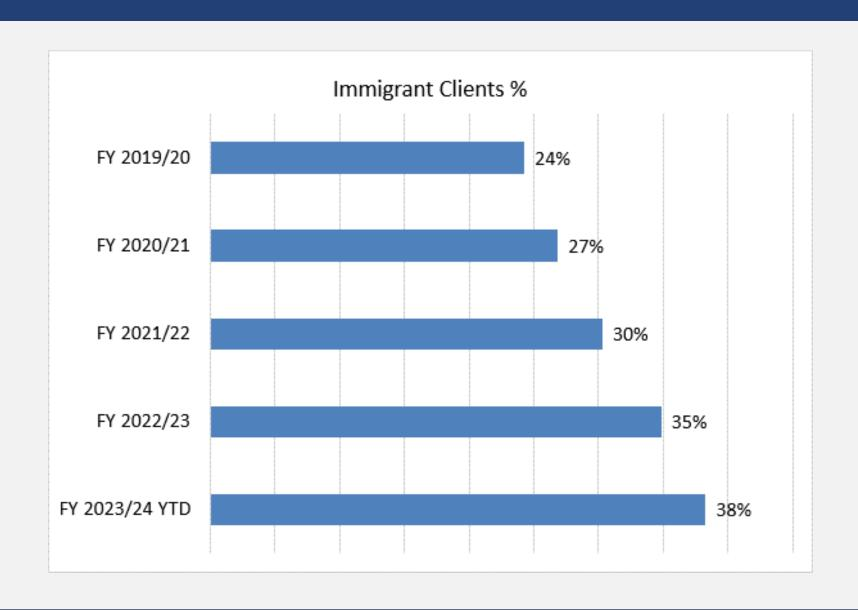
WorkBC Caseload



WorkBC Monthly New Starts



WorkBC Centres – Immigrant Caseload



Labour Market Outlook



Over one million total job openings (1,017,000) between 2022-2032.

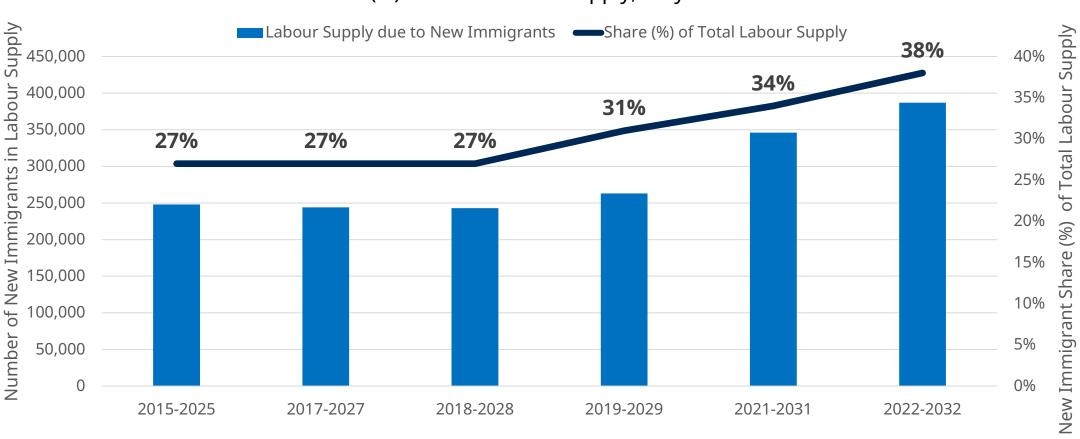
- 37% due to expansion job openings (new economic growth).
- 63% due to the need to replace exiting or retiring workers.

Employment reaches 3.1 million by 2032, up from 2.7 million in 2022.

- The health care sector will have the largest number of job openings, while the tech sector will be the key growth industry.
- Job openings in key occupational groups: 118,000 in Science, Technology, Engineering and Math (STEM) and 83,000 in trades occupations.
- People with post-secondary education will fill nearly 80% of the job openings.

Upward Trend of New Immigrants as Share of Labour Supply

Labour Supply due to Immigration and as a Share (%) of Total Labour Supply, 10-year Forecasts



Job Openings by Region

Regions have a unique mix of industries and major construction projects which impact regional forecasts.

| Region | Employment * 2022 | Annual Employment Growth: 2022-32 |
|------------------------|----------------------|--|
| Vancouver Island/Coast | 425,200 | 1.5% |
| Mainland/Southwest | 1,749,100 | 1.3% |
| Thompson-Okanagan | 304,100 | 1.4% |
| Kootenay | 80,500 | 0.4% |
| Cariboo | 87,700 | 0.2% |
| Northeast | 38,500 | 0.5% |
| North Coast/Nechako | 43,900 | 1.3% |
| British Columbia | 2,728,900 | 1.3% |



High Opportunity Occupations

130 High Opportunity Occupations

High Opportunity Occupations were determined by asking four questions:

1

How many job opportunities will be available?

2

How easy will it be to get a job in the future?

3

How easy is it to get a job now?

4

How much is the wage?

- Unique lists available for the province and each of the seven regions.
- Includes occupations across all educational backgrounds.
- Some High Opportunity Occupations are:
 - Civil engineers
 - Information systems analysts and consultants
 - Early childhood educators and assistants
 - Automotive service technicians, truck and bus mechanics and mechanical repairers
 - Restaurant and food service managers



Strategies to Help People Succeed



Stronger BC: Future Ready Action Plan

The plan brings forward several actions, focused on five groups:



People seeking post-secondary education



People looking to reskill for in-demand jobs



People new to B.C.




Indigenous Peoples



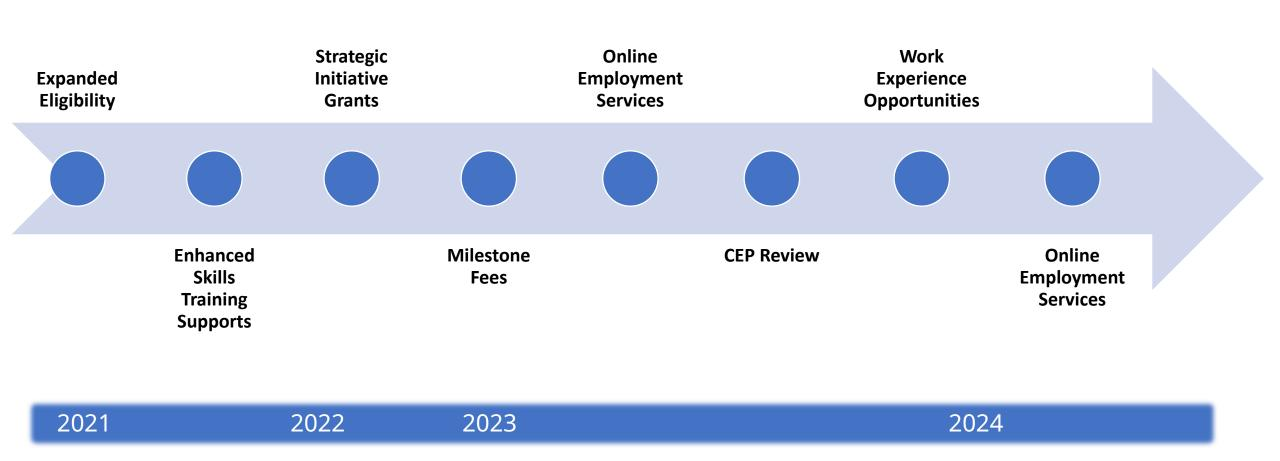
People facing barriers

Reducing Poverty through Employment

- The longer people receive income assistance the less likely they are to leave for employment.
- Children from homes receiving income assistance are **4X more likely to** become dependent themselves as adults.
- Income Assistance clients coming to WorkBC double their chances of employment.



WorkBC - New Strategies and Enhancements



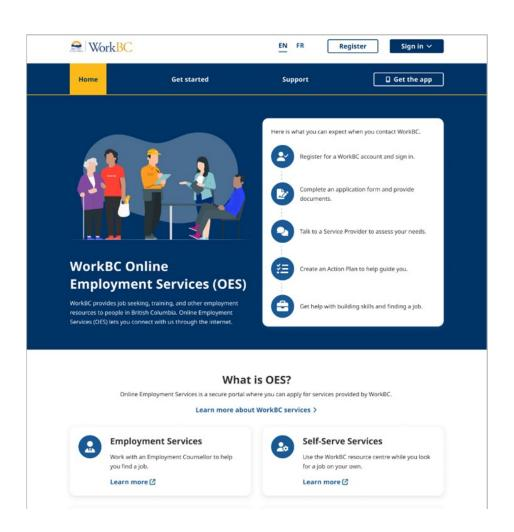
Improving Access to Services

Simplifying online registration

- Reduced questions and screens
- Launched Oct 2023

Improving the public website, registration, and application experience

- Plain language, modern design
- Launching spring 2024



Expanding Partnerships



Expanding Partnerships to better serve people who are underrepresented in the labour market.

These include:

- Presidents Group
- Chamber of Commerce
- Accessibility, Diversity & Inclusion Dialogue Network
- Foundry
- Strategic Grant recipients
 - CNIB, CMHA, New Relationship Trust, First Nations Public Sector Secretariat, SHIFT, NIDMAR, CanAssist, and more.

Thank you!





Questions?

